OAK TYPE (R) HC, DH, DHC, QDK SWITCH

CIRCLE TYPE DESIRED



DRAW IN FLAT ON ABOVE SHAFT IN EXTREME COUNTER CLOCKWISE POSITION AND SHOW ANGLE IN REFERENCE TO LINE "A-A"

FRONT AND REAR OF SECTIONS VIEWED FROM FRONT OR KNOB END OF SWITCH IN EXTREME COUNTER CLOCKWISE POSITION

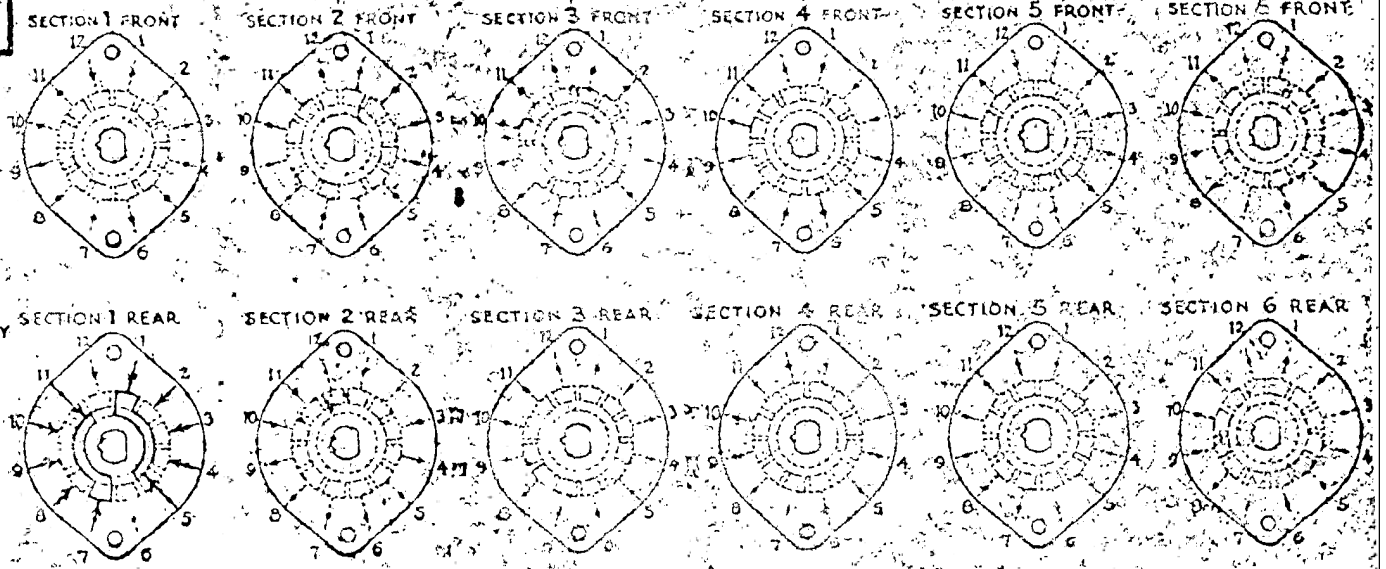

TOTAL NO. OF SECTIONS 1

NO. OF POSITIONS 4

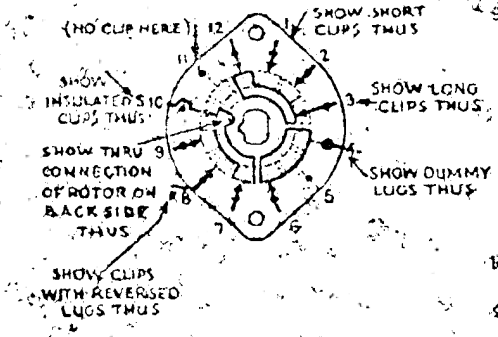

OUTLINE ROTOR BLADES AS ABOVE IN EXTREME COUNTER CLOCKWISE (LEFT) POSITION

CUSTOMER NOTES

OAK No. 26774-H1

FILL IN ALL DIMENSIONS INDICATED ABOVE AND CHECK ALL SPECIFICATIONS BELOW. REFER TO OAK ENGINEERING DATA SHEETS FOR STANDARD DIMENSIONS OF TYPE DESIRED AND FOR SPECIMEN OF THIS LAYOUT SHEET TO OBTAIN MOST ECONOMICAL UNITS AND SHORTEST DELIVERY DATES PLEASE ADHERE TO THE STANDARDS AS CLOSELY AS POSSIBLE.

SPECIFICATIONS

SHORTING TYPE CONTACTS ☑ NON-SHORTING ☐ IF NOT SPECIFIED SHORTING TYPE

INSULATION BAKELITE ☑; CERAMIC ☐ SPECIFY IMPREGNATION IF REQUIRED

FINISH REQUIREMENTS: COMMERCIAL ☐; ARMY ☐; NAVY ☐ SALT TEST (IF ANY GIVE

CONTACTS AND ROTORS: SILVER PLATED BRASS ☐; SOLID SILVER ALLOY ☐; IF NOT SILVER PLATED BRASS WILL BE SUPPLIED.

MOUNTING HARDWARE: SUPPLY ____ 1/4 32 NUTS ____ ACROSS FLATS, MATERIAL ____

____ INTERNAL TOOTH LOCKWASHER, MATERIAL ____

STAMP PART NUMBER ____ (NUMBER) ON FRONT PLATE YES ☐ NO

FORM 6-3-1-45

CUSTOMER Moore Schoolcraft Co. of Ill. CUSTOMER'S PART NO. PX-1-214

OAK MANUFACTURING CO.
1250 CLYBORN AVE., CHICAGO 10, ILL.