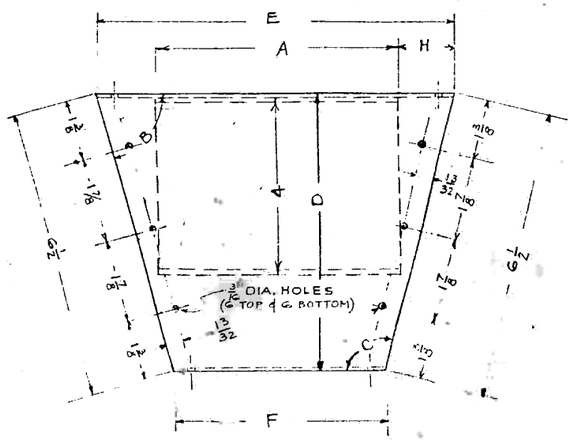

	30°	36°52'	53°08'	90°
A	5 1/2	8	10 1/4	15
B	75°	71°34'	63°26'	45°
C	105°	108°26'	116°34'	135°
D	6 9/32	6 5/32	5 7/10	4 19/32
E	8 1/8	10 9/16	13 7/8	24 1/10
F	4 3/4	6 7/10	8 1/2	14 7/8
G	165°	161°34'	153°26'	135°
H	1 5/16	1 13/32	1 13/16	4 1/2

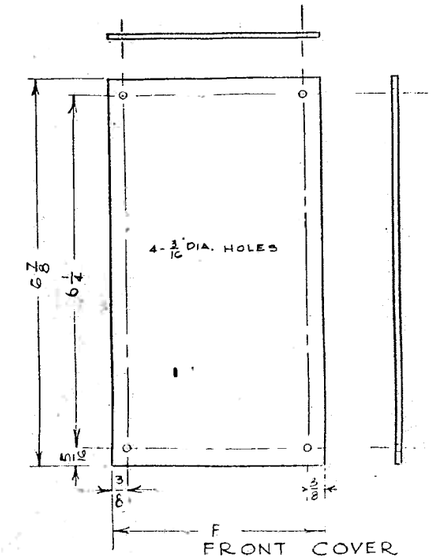

FRONT COVER

(B)

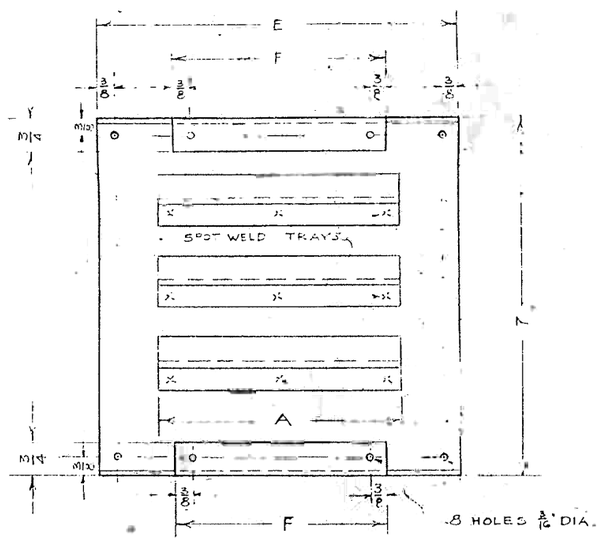

(A)

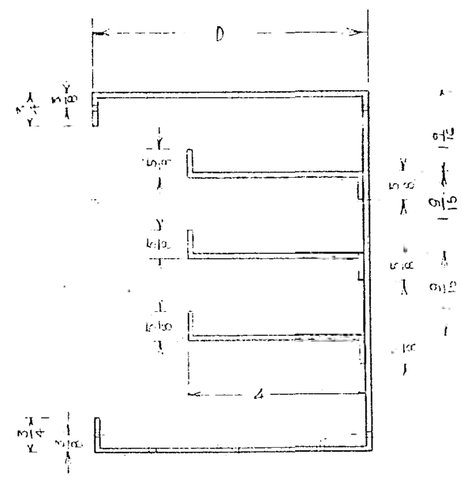

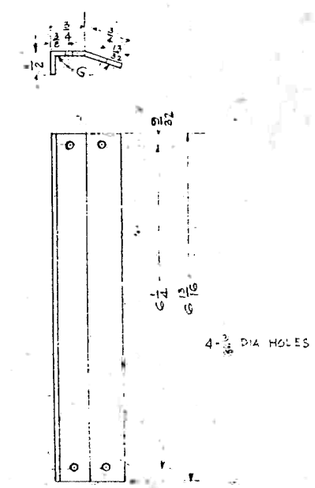

BACK ANGLE

(C)

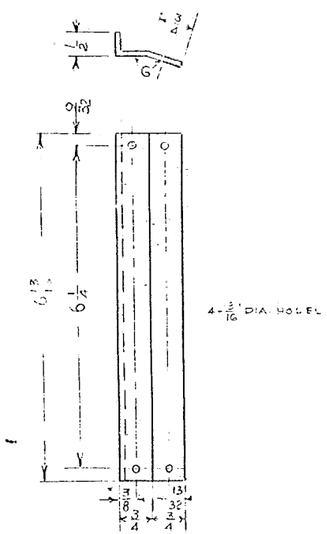

FRONT ANGLE

(D)

#16 GA. CHANGED TO #18 GA. SHEET STEEL	1	

VARIATIONS ON FINISHED SURFACES

MOORE SCHOOL OF ELECTRICAL ENGINEERING
UNIVERSITY OF PENNSYLVANIA

CABLE TROUGH CORNERS

#18 SHEET STEEL		SCALE 1 EACH	1/4 FULL SIZE
DRAWN BY J. EDELSACK FEB. 10, 1945	CHECKED BY 3/7/45	APPROVED BY	PX-3-266